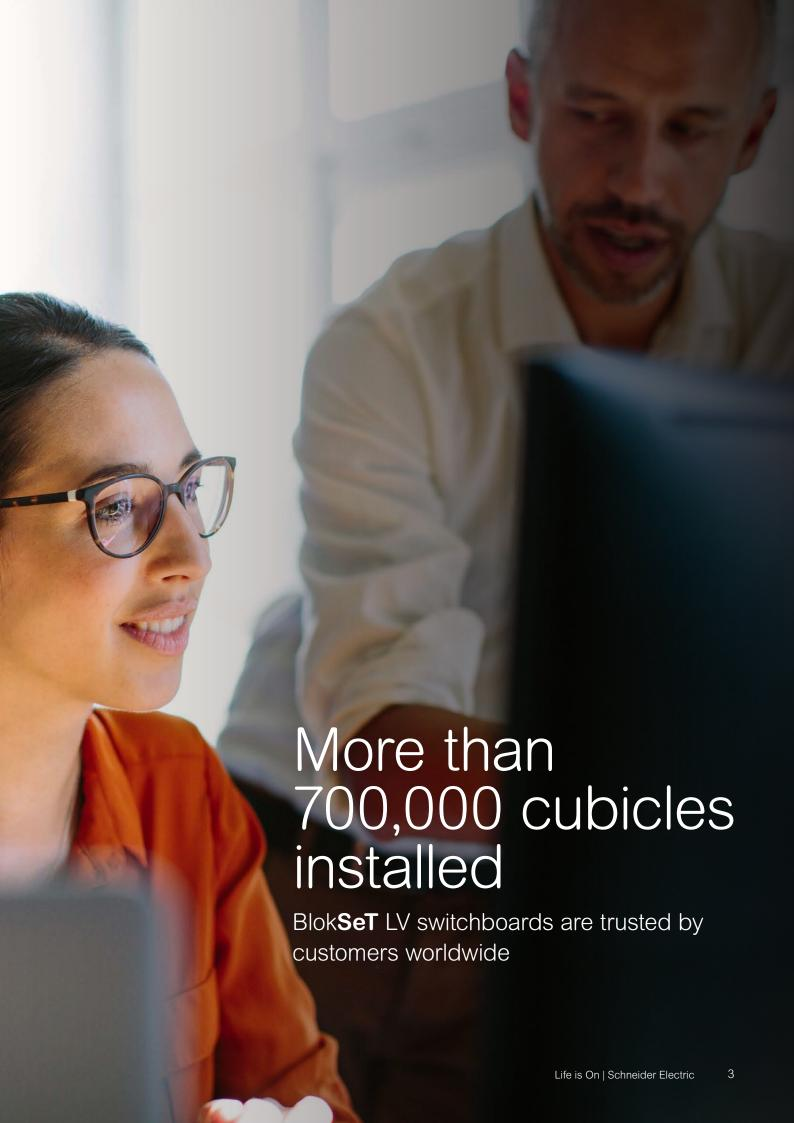


Life Is On Schneider

Table of contents

New Generation BlokSel	5		
From preventive to predictive maintenance	7		
Wireless Blok SeT LV thermal monitoring solution	8		
EcoStruxure Power – your complete solution	10		
iPMCC by Blok SeT : Built-in Intelligence	11		
Toss the paper, deliver switchboard project digitally!	12		
Ecostruxure Power Build, Not only a Tool	13		
But also provide Schneider best in class technology and design guideline	14		
Blok SeT A Green Premium™ Equipment	16		
Well-being and Circularity	17		
Blok SeT 100% and more than IEC standard!	18		
Blok SeT , a complete certified range			
Blok SeT switchboard specifications	22		



Trusted worldwide for diverse industrial and infrastructural applications, Blok**SeT** solutions are personalized to fully satisfy different performance and harsh environmental requirements.















New Generation Blok**SeT**

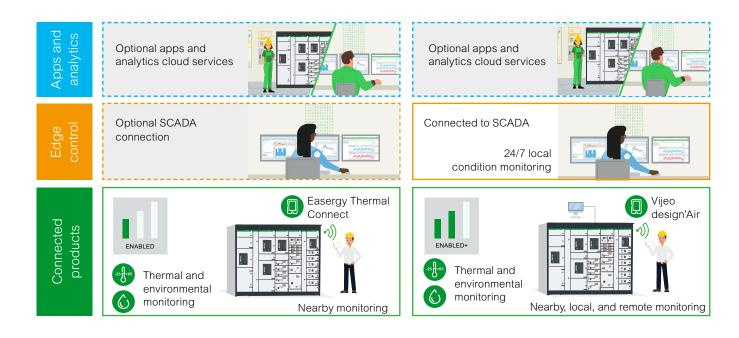
Future-ready digital switchboard




From preventive to predictive maintenance

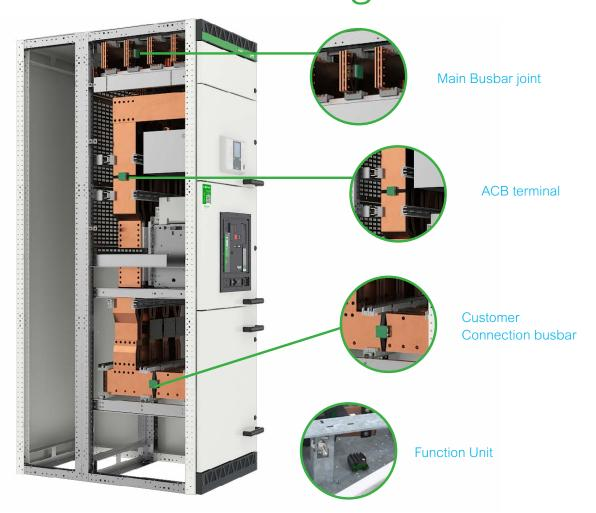
Minimize downtime, increase safety

How much does an hour of downtime cost? At a stock exchange, lost transactions total €6 million. A petrochemical plant will forfeit €100,000 in productivity. And for hospitals, the cost is human lives.¹





Wireless Blok**SeT** LV thermal monitoring solution





Easergy TH110 Wireless Thermal sensor

Temperature

Easergy CL110 Wireless Environmental sensor

- Temperature
- Hudmidity



Blok**SeT** thermal monitoring minimizes downtime and increases safety while reducing insurance premiums related to fire risks

To keep critical equipment up and running is a priority

in buildings and facilities worldwide. The objectives are three-fold:

- · Maintain operational uptime and business continuity
- Reduce operational expenses and total cost of ownership
- Protect building occupants and electrical distribution equipment

The Blok**SeT** Thermal Monitoring design combines a robust and proven architecture, standardized modules, and Schneider Electric devices. Permanently installed sensors on busbar connections, cable compartments, and breaker contacts provide continuous monitoring to perform predictive maintenance. While IR inspections may miss critical conditions that happen between scheduled scans,

Blok**SeT** Thermal Monitoring not only detects potential hazards but immediately sends alerts to operations and maintenance teams, allowing them to respond before any unsafe or damaging conditions occur.

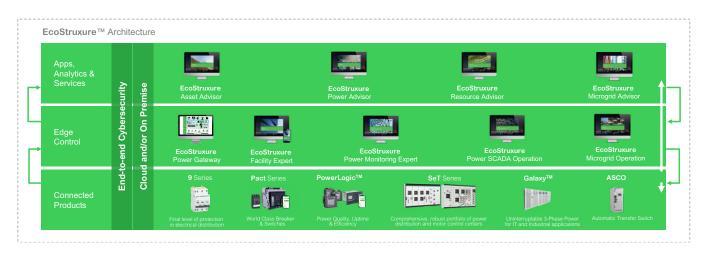


EcoStruxure Power – your complete solution

Innovation at every level for a connected, three-tiered system

At the core of all the EcoStruxure Power solutions are three interwoven levels of innovation: connected products, edge control, and apps, analytics, and services. Continously communicating in real time within a cybersecure environment, they give you complete visibility to optimize your network.







iPMCC by Blok**SeT**: Built-in Intelligence





iPMCC by Blok**SeT** Is a highly advanced smart solution. It helps you to boost the productivity and to optimize the energy management and efficiency of your assets while enhancing continuity service and reducing downtime.

iPMCC solution portfolio is a set of communication architectures called the Data System, which embedded in equipment, will make it possible to collect and make available the necessary data to a supervisor client with the level of performance required to drive electro-intensive and electrosensitive installations.

The Data System is composed of communication devices like gateways, switches and data concentrator to establish the link between supervisor and the connected products and to route data while ensuring availability and reliability of the transmission.

Nowadays you need control systems that deliver full information about the power and motor status (Fault, overheating), statistics on functioning (what occurred in the last hours) and also for an 'intelligent' protection system, which can identify the potential risks and send alarms to the maintenance staff to act before a failure occurs reducing the risk of downtime.

Digital communications dramatically reduce the number of cables needed to transfer information, while reducing the wiring time and limiting the sources of errors.

In addition, the use of intelligent electronic devices allows to gather far more information than before and make possible the modification of the list of loads at a later stage of the project

The implementation of iPMCC solution in the Electrical Distribution Switchboard will make it possible benefit from EcoStrxure Edge Control applications to manage, monitor and control industrial installation.

Toss the paper, deliver switchboard project digitally!

Project location

- Project location
- EU customer info
- Commissioning date

Design docs

- Single line diagram
- Protection setting

Switchboard

- CAD Drawings
- Switchboard photos
- User manual
- Single line diagram
- Bill of material
- Device serial number

Commissioning

- Device password
- IT network configuratio
- EPC project report
- EPC com test report


Commercial docs

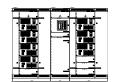
- Product & service brochure
- Warranty doc

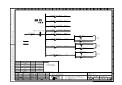
Maintenance

- Maintenance plan
- Maintenance guide
- Spare part lists














Receive digital twin of the switchboard through QR code, information at fingertips!





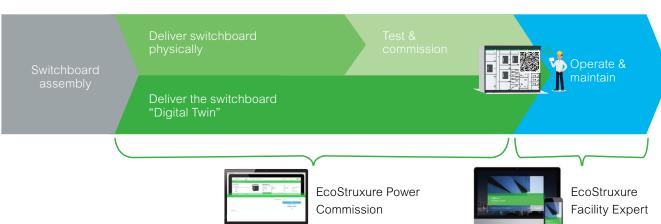


Contractor



End User





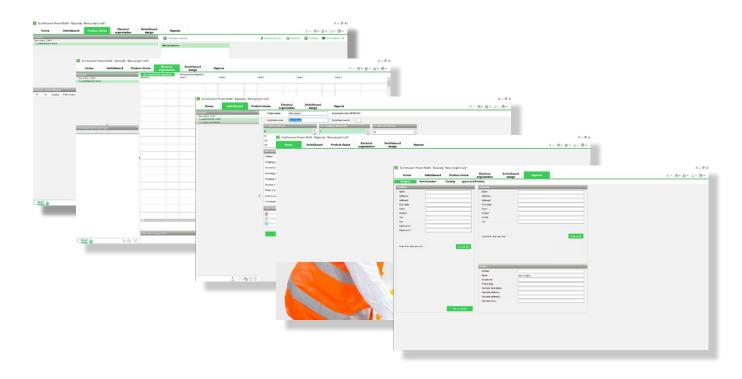
Ecostruxure Power Build, Not only a Tool...

What is EcoStruxure Power Build?



Software for configuration, Bom, quotation, drawing creation and manufacture

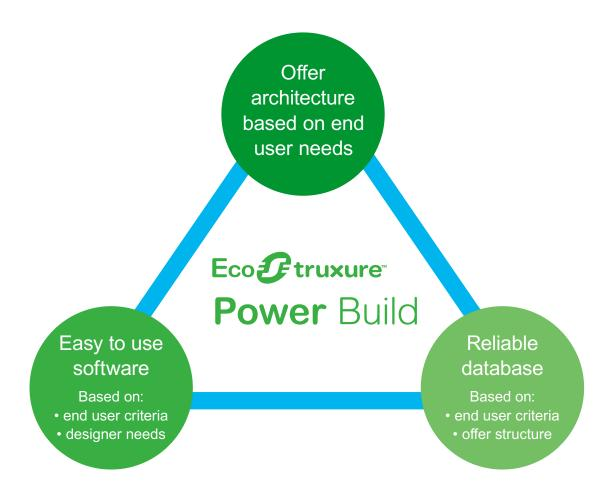
EcoStruxure Power Build screens



But also provide Schneider best in class technology and design guideline

Ecostruxure power build is structured on offer architecture and keeps on:

- Improving user experience based on customer criteria and needs
- Updating the most reliable and advanced solution
- Embedding design rules as per standards and Schneider high requirement guideline, automatically applied during configuration
- Integrating latest best in class technology and device









BlokSeT

A Green Premium[™] Equipment

Well-being and Circularity

Superior environmental performance with Green Premium

The BlokSeT is RoHS and REACh compliant

- Transparent environment information
- Product Environment Profile, compliant with ISO14025
- Circular instructions



Resource

Sustainable packaging

 Complying with sustainable packaging guideline, wood pallet is certified as FSC 100% from DC



Legal compliance

• Ensure full regulation compliance about substances and chemical components

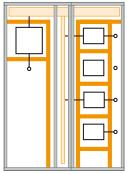


Upgradeability and recyclability

- The function of equipment can be improved when the devices installed in enclosure are updated
- Recycling rate: 94%

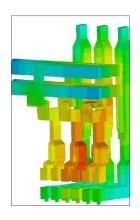
BlokSeT... 100% and more than IEC standard!





Protection against electrical shock

- Busbar inside the enclosure is totally encapsulated and make it the most safe distribution busbar of the market.
- · Tap off equipped with shutters prevent access to live parts when the functional unit is removed out from the column.
- Live parts are protected by screens guaranteeing an IP20 degree of protection.
- Blok**SeT** offers safety protection with terminal block covers, and forms of internal separation up to 4b.
- Internal arc containment 100 kA 0.4 s up to IP54, certified on the 7 criteria as per standard requirement (IEC TR 61641)



Current carrying capability

- BlokSeT offers high safety level and reliability further to verification of temperature rise
- Busbars, connections, functional units have been tested in order to avoid connection damage, reduction of insulation performance, risk of burn and faulty operation of devices.



Protection of the assembly against environmental conditions

- The conductive parts treated for "anti-corrosion" (according to IEC 721-3-3 standard).
- IP54 tightness for the dusty and/or damp environments.
- Earthquake safety version.
- Forced ventilation for environments with ambient temperatures hotter than 45°C or for devices with considerable heat loss.





Maintenance and modification capability

 The modularity of the BlokSeT functional switchboards means you can modify or upgrade them with ease to adapt to your changing processes and increase performance.

When maintenance or upgrades are required, the drawout units allow work to be done safely outside the switchboard while it is energized, therefore, ensuring continuity of service throughout the process.

- The switchboard is designed with free slots to add new functions or extra motor feeders, even at the last minute.
- The BlokSeT LV switchboards incorporate the best safety and protection systems, preventing on-load operation to guarantee safer operation and maintenance.

Certified by independent certification bodies ASEFA, ASTA and Dekra



Capability to operate the electrical installation

- The withdrawable drawers have 3 positions connected, disconnected and testing.
- The operator interfaces for switchboard functional unit configuration and setting are directly accessible on the front face.
- Coordination between devices is granted in order to ensure an optimum operation of the electrical installation. The coordination aims to protect the equipment and people, ensure the continuity of service and reduce the maintenance cost.

Blok**SeT** offers total coordination for immediate return to operation or coordination type 2 for reduced shutdown time.



Blok**SeT**, a complete certified range



Mw2

- Power and Motor feeders
- Withdrawable



- · High-power incomers and feeders up to 6300A
- · Withdrawable, disconnectable, fixed



Ms

- · Variable speed-drives and soft starters
- · Withdrawable, fixed



- Capacitors/ Harmonic Filters
- Fixed





- Motor feeders
- Fixed



BlokSeT switchboard specifications

Standards		Low-voltage switchgear and controlgear assemblies	IEC 61439-1/-2 IEC 61921 IEC TR 61641 IEC 60529 IEC 60068-2-11 IEC 60721-3-3 IEC 61000-x-x
Certificate		Certified by recognized certification bodies ASEFA, ASTA, Dekra, and tested by independent laboratories	
Electrical data	Rated voltage	Rated insulation voltae Ui	1000 V 3~
		Rated operating voltage Ue	690 V 3~
		Rated impulse withstand voltage Uimp	Up to 12 kV
		Overvoltage category	Up to IV
		Degree of pollution	3
		Rated frequency	50/60 Hz
	Rated current	Main Busbar:	00,00112
		Rated current le	Up to 7000A
		Rated peak withstand current lpk	Up to 220 kA
		Rated short-time withstand current lcw	Up to 100 kA rms - 1s ⁽¹⁾
		Distribution busbar:	
		Rated current le	Up to 3200A
		Rated peak withstand current lpk	Up to 220 kA
		Rated short-time withstand current lcw	Up to 100 kA rms - 1s ⁽⁽²⁾
	Arc fault containment	Prospective short-circuit current	Up to 100 kA
		Duration	0.4 s
		Criteria (IEC TR 61641)	1 to 7
	Earthing system		TT-IT-TNS-TNC
Mechanical charateristics	Form of separation		Up to Form 4b
	Degree of protection		Up to IP54
	Operating temperature		-5 °C to 50 °C
	Withdrawability		FFF/WWW
	Seismic	UBC 97 IBC 2006 / AC 156 (site class B-C-D, floor level only), IEC 68-3-3 (equivalent to Richter scale up to level 9) / IEEE 693, GOST 17516.1-90 (civil market, all seismic intensity, up to installation level 2)	2G, zone 4
	Vibration	IACS E10	0.7G
	Corrosive atmosphere	$\rm H_2S$ and $\rm SO_2$ (IEC 60721-3-3)	Up to 3C2
	Installation		Indoor environment type 2 EMC - Type A as per IEC 61439
		(4) F M-i- Du-l1-0 I-A 10	-1.00 1:4 2







Schneider Electric Industries SAS

35 Rue Joseph Monier 92506, Rueil Malmaison, France